# Wells Middle

#### **Dublin Unified School District**





### **School Profile**

Type: Intermediate/Middle/Junior High

Enrollment: 996 \*

Charter School: No

Enrolled in Access Safe Routes Pilot: Not Enrolled

Site Assessment Completed: 2015-16

School Champions: 2 School Champions



# **Demographics**

Title One School: No

67% of school population identifies as non-white or Hispanic

16% of students qualify for free/reduced-price meals

#### **2018-2019 Activities**

• Alameda County BikeMobile Visit

#### **2017-2018 Activities**

- Drive Your Bike
- Alameda County BikeMobile Visit
- International Walk and Roll to School Day
- Golden Sneaker Contest

### **Top Barriers for Students** Walking or Biking to School

• Insufficient data available



Enrollment: California Department of Education. Enrollment by School 2018-19. School Champions: SR2S Site Coordinator School Evaluation.

Title One: Reflects program eligibility based on the federal threshold of 40% of students who qualify for the Free and Reduced Lunch Program. Non-white/Hispanic: California Department of Education. Enrollment by School 2018-19. Free/Reduced-Price Meals: California Department of Education. Unduplicated Student Poverty-FRPM Data 2018-19. Barriers: Parent Survey 2018-19.






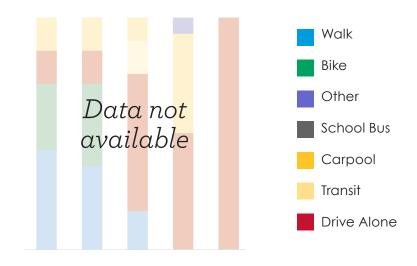


### 2018-2019 Mode Split

### **Mode by Distance**

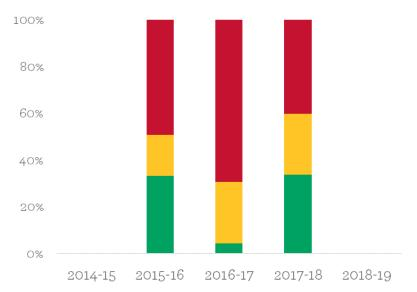


Source: 2018-19 Student Hand Tallies



Source: 2018-19 Parent Surveys

### **Historic Mode Split**



Source: 2018-19 Student Hand Tallies

Drive Alone: Students riding in cars only with those in their own household

Shared Modes: Carpooling, taking the school bus, city bus, or BART

Active Modes: Walking, biking, skateboarding, and other physically active modes

**Changes in Travel Behavior** 

From 2013-14 to 2017-18

2% active transportation trips

2% shared trips

-4% drive-alone trips

