# New Highland Academy

Oakland Unified School District





### **School Profile**

Type: Elementary

Enrollment: 356 \*

Charter School: No

Enrolled in Access Safe Routes Pilot: Not Enrolled

Site Assessment Completed: 2015-16

School Champions: 0 School Champions



# **Demographics**

Title One School: Yes

100% of school population identifies as non-white or Hispanic

97% of students qualify for free/reduced-price meals

#### **2018-2019 Activities**

- Alameda County BikeMobile Visit
- Bike to School Day
- International Walk and Roll to School Day

#### 2017-2018 Activities

- International Walk and Roll to School Day
- Golden Sneaker Contest

#### **Top Barriers for Students** Walking or Biking to School

• Insufficient data available



Enrollment: California Department of Education. Enrollment by School 2018-19. School Champions: SR2S Site Coordinator School Evaluation.

Title One: Reflects program eligibility based on the federal threshold of 40% of students who qualify for the Free and Reduced Lunch Program. Non-white/Hispanic: California Department of Education. Enrollment by School 2018-19. Free/Reduced-Price Meals: California Department of Education. Unduplicated Student Poverty-FRPM Data 2018-19. Barriers: Parent Survey 2018-19.






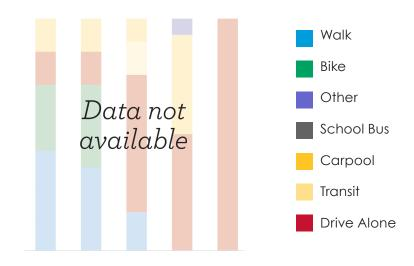


### 2018-2019 Mode Split

### **Mode by Distance**

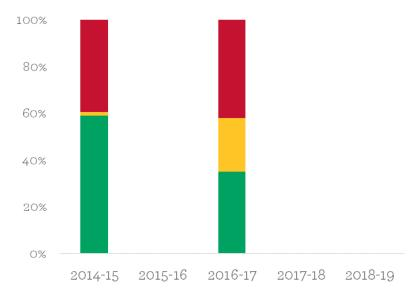


Source: 2018-19 Student Hand Tallies



Source: 2018-19 Parent Surveys

## **Historic Mode Split**



Source: 2018-19 Student Hand Tallies

Drive Alone: Students riding in cars only with those in their own household

Shared Modes: Carpooling, taking the school bus, city bus, or BART

Active Modes: Walking, biking, skateboarding, and other physically active modes

**Changes in Travel Behavior** 

From 2014-15 to 2016-17

-24% active transportation trips

21% shared trips

2% drive-alone trips

