Markham Elementary

Oakland Unified School District





School Profile

Type: Elementary

Enrollment: 330 *

Charter School: No

Enrolled in Access Safe Routes Pilot: Yes

Site Assessment Completed: 2015-16

School Champions: 2 School Champions



Demographics

Title One School: Yes

100% of school population identifies as non-white or Hispanic

97% of students qualify for free/reduced-price meals

2018-2019 Activities

- Pedestrian Rodeo
- Rock the Block Assembly
- Bike Rodeo
- Alameda County BikeMobile Visit
- International Walk and Roll to School Day
- Golden Sneaker Contest

2017-2018 Activities

- Rock the Block Assembly
- Bike to School Day
- International Walk and Roll to School Day
- Golden Sneaker Contest

Top Barriers for Students Walking or Biking to School

• Insufficient data available

Sources

Enrollment: California Department of Education. Enrollment by School 2018-19. School Champions: SR2S Site Coordinator School Evaluation. Title One: Reflects program eligibility based on the federal threshold of 40% of students who qualify for the Free and Reduced Lunch Program. Non-white/Hispanic: California Department of Education. Enrollment by School 2018-19. Free/Reduced-Price Meals: California Department of Education. Unduplicated Student Poverty-FRPM Data 2018-19.






Barriers: Parent Survey 2018-19.

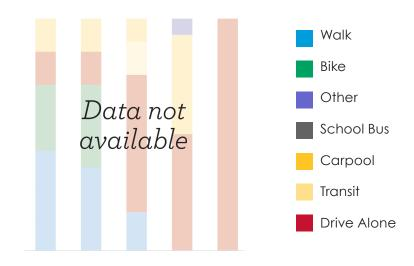


2018-2019 Mode Split

Mode by Distance

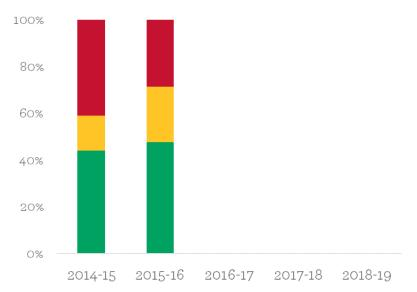


Source: 2018-19 Student Hand Tallies



Source: 2018-19 Parent Surveys

Historic Mode Split



Source: 2018-19 Student Hand Tallies

Drive Alone: Students riding in cars only with those in their own household

Shared Modes: Carpooling, taking the school bus, city bus, or BART

Active Modes: Walking, biking, skateboarding, and other physically active modes

Changes in Travel Behavior

From 2014-15 to 2015-16

4% active transportation trips

9% shared trips

-12% drive-alone trips

