# **Lincoln Elementary (Newark)**

**Newark Unified School District** 





### **School Profile**

Type: Elementary

Enrollment: 401 \*

Charter School: No

Enrolled in Access Safe Routes Pilot: Not Enrolled

Site Assessment Completed: 2016-17

School Champions: 1 School Champion



## **Demographics**

Title One School: Yes

83% of school population identifies as non-white or Hispanic

48% of students qualify for free/reduced-price meals

### **2018-2019 Activities**

No Reported Activities

#### **2017-2018 Activities**

No Reported Activities

# Top Barriers for Students Walking or Biking to School

• Insufficient data available

Source

Enrollment: California Department of Education. Enrollment by School 2018-19. School Champions: SR2S Site Coordinator School Evaluation. Title One: Reflects program eligibility based on the federal threshold of 40% of students who qualify for the Free and Reduced Lunch Program.

Non-white/Hispanic: California Department of Education. Enrollment by School 2018-19. Free/Reduced-Price Meals: California Department of Education. Unduplicated Student Poverty-FRPM Data 2018-19.


Barriers: Parent Survey 2018-19.



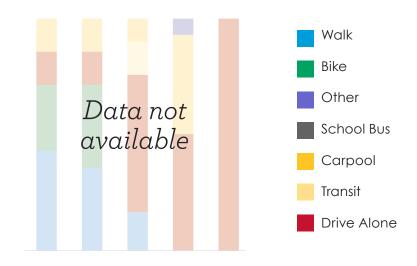




### 2018-2019 Mode Split Mode by Distance

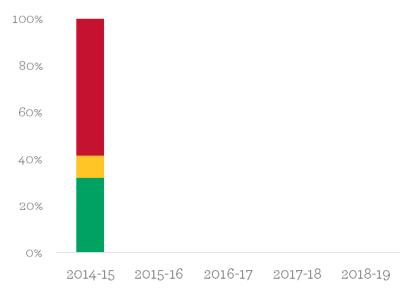


Source: 2018-19 Student Hand Tallies



Source: 2018-19 Parent Surveys

### **Historic Mode Split**



Source: 2018-19 Student Hand Tallies

Drive Alone: Students riding in cars only with those in their own household

Shared Modes: Carpooling, taking the school bus, city bus, or BART

Active Modes: Walking, biking, skateboarding, and other physically active modes

**Changes in Travel Behavior** 

From 2014-15 to 2014-15

N/A active transportation trips

N/A shared trips

N/A drive-alone trips

