# **Joe Michell**

Livermore Valley Joint Unified School District





Type: Elementary

Enrollment: 819 \*

Charter School: No

Enrolled in Access Safe Routes Pilot: Not Enrolled

Site Assessment Completed: 2016-17

School Champions: 1 School Champion



# **Demographics**

Title One School: No

51% of school population identifies as non-white or Hispanic

20% of students qualify for free/reduced-price meals

#### 2018-2019 Activities

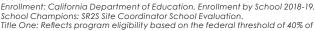
- Alameda County BikeMobile Visit
- Bike to School Day

#### 2017-2018 Activities

- Drive Your Bike
- Alameda County BikeMobile Visit
- Bike to School Day

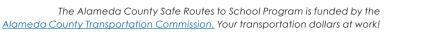
## **Top Barriers for Students** Walking or Biking to School

Insufficient data available



School Champions: SR2S Site Coordinator School Evaluation. Title One: Reflects program eligibility based on the federal threshold of 40% of students who qualify for the Free and Reduced Lunch Program. Non-white/Hispanic: California Department of Education. Enrollment by School 2018-19. Free/Reduced-Price Meals: California Department of Education. Unduplicated Student Poverty-FRPM Data 2018-19. Barriers: Parent Survey 2018-19.



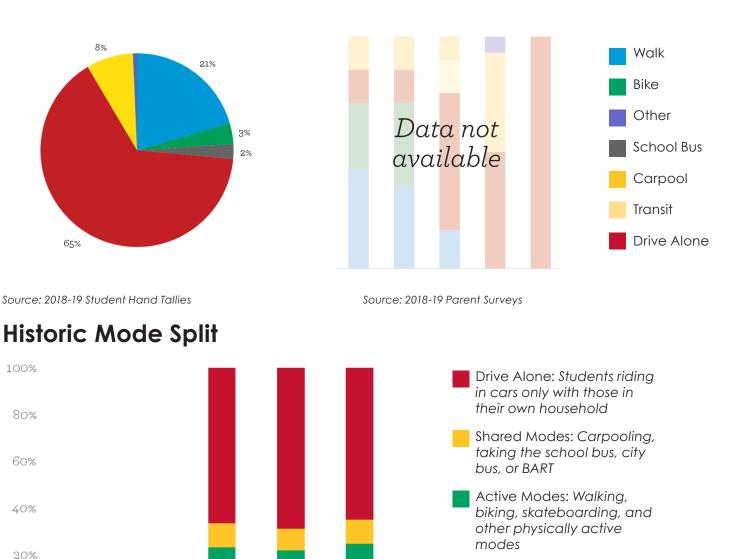


Sources





Mode by Distance



Source: 2018-19 Student Hand Tallies

2014-15

0%

### **Changes in Travel Behavior**

2015-16

From 2016-17 to 2017-18

2% active transportation trips

2018-19

0% shared trips

2017-18

2016-17

-2% drive-alone trips