#### ALAMEDA COUNTY SAFE ROUTES TO SCHOOLS PROGRAM 2018-2019 SCHOOL SNAPSHOT

# **Granada High**

**Livermore Valley Joint Unified School District** 





Type: High School

Enrollment: 2282 \*

Charter School: No

Enrolled in Access Safe Routes Pilot: Not Enrolled

Site Assessment Completed: 2015-16

School Champions: 0 School Champions



## **Demographics**

Title One School: No

48% of school population identifies as non-white or Hispanic

20% of students qualify for free/reduced-price meals

#### 2018-2019 Activities

- Drive Your Bike
- Cocoa for Carpools

#### 2017-2018 Activities

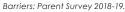
- Drive Your Bike
- Alameda County BikeMobile Visit
- Bike to School Day
- Cocoa for Carpools
- International Walk and Roll to School Day

### **Top Barriers for Students** Walking or Biking to School

Insufficient data available

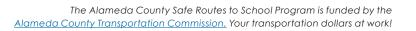
Enrollment: California Department of Education. Enrollment by School 2018-19.

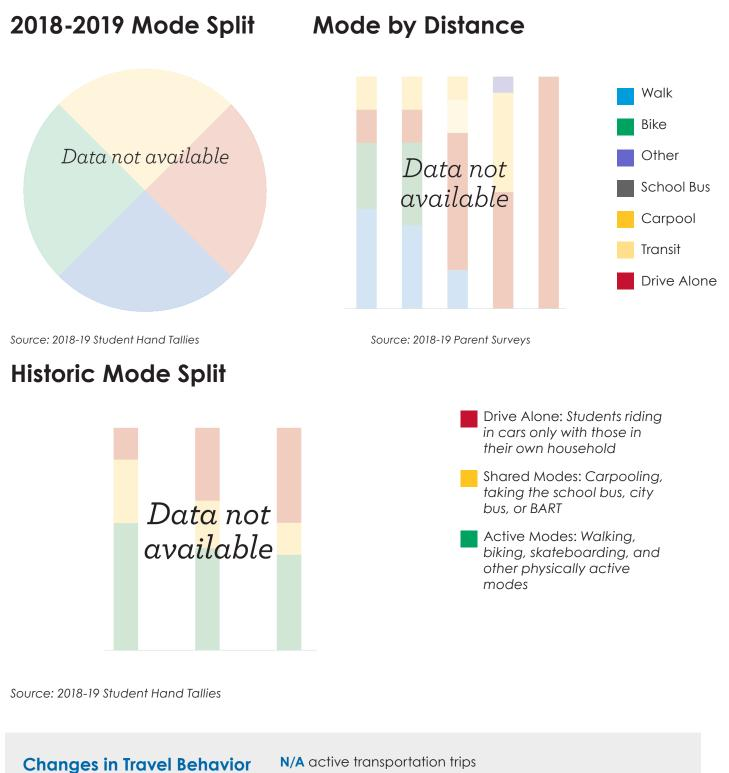
School Champions: SR2S Site Coordinator School Evaluation. Title One: Reflects program eligibility based on the federal threshold of 40% of students who qualify for the Free and Reduced Lunch Program. Non-white/Hispanic: California Department of Education. Enrollment by School 2018-19. Free/Reduced-Price Meals: California Department of Education. Unduplicated Student Poverty-FRPM Data 2018-19.



Sources







From to

N/A active transportation trips

N/A shared trips

N/A drive-alone trips