Esperanza Elementary

Oakland Unified School District





School Profile

Type: Elementary

Enrollment: 345 *

Charter School: No

Enrolled in Access Safe Routes Pilot: Yes

Site Assessment Completed: 2018-19

School Champions: 1 School Champion



Demographics

Title One School: Yes

100% of school population identifies as non-white or Hispanic

92% of students qualify for free/reduced-price meals

2018-2019 Activities

- Alameda County BikeMobile Visit
- International Walk and Roll to School Day
- Golden Sneaker Contest
- Ongoing Walk and Roll Events

2017-2018 Activities

- Alameda County BikeMobile Visit
- Bike to School Day
- Golden Sneaker Contest
- Ongoing Walk and Roll Events

Top Barriers for Students Walking or Biking to School

• Insufficient data available

Source

Enrollment: California Department of Education. Enrollment by School 2018-19. School Champions: SR2S Site Coordinator School Evaluation. Title One: Reflects program eligibility based on the federal threshold of 40% of students who qualify for the Free and Reduced Lunch Program.

Non-white/Hispanic: California Department of Education. Enrollment by School 2018-19. Free/Reduced-Price Meals: California Department of Education. Unduplicated Student Poverty-FRPM Data 2018-19.








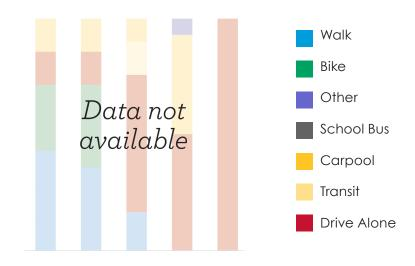


2018-2019 Mode Split

Mode by Distance

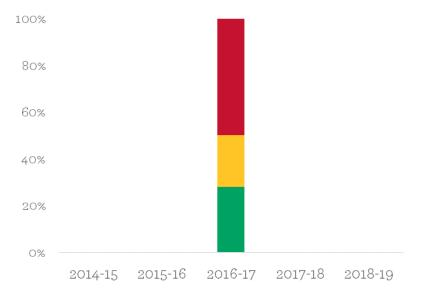


Source: 2018-19 Student Hand Tallies



Source: 2018-19 Parent Surveys

Historic Mode Split



Source: 2018-19 Student Hand Tallies

Drive Alone: Students riding in cars only with those in their own household

Shared Modes: Carpooling, taking the school bus, city bus, or BART

Active Modes: Walking, biking, skateboarding, and other physically active modes

Changes in Travel Behavior

From 2016-17 to 2016-17

N/A active transportation trips

N/A shared trips

N/A drive-alone trips

